# The Fly Dresser's Guide to Classic Salmon and Sea Trout Flies



Compiled and written by Barry Grewcock

1

#### Preface

This book is published as a result of the great success of my previous book "The Classic Salmon & Sea Trout Fly Compendium" which was published by David Carne. A great number of the purchasers of the "Compendium" contacted me to ask if I was thinking of producing a cheaper version containing only the patterns for the flies, as they were reluctant to have such a high quality & expensive book as a working copy. This is the result of those requests. I have omitted all of the photographs and the sections written by Dave Carne, restricting the scope to the various patterns

I give the patterns in modern format for uniformity and to assist the fly dresser. Where possible I have recorded the name of the originator of the pattern in parenthesis after the fly name. For those who wish to read more about the fly's history I give the author of the literature in which the fly is mentioned. Where none is given the information has been obtained by word of mouth or from examining antique flies.

I have included a short biography of the more prominent fly dressers of yesteryear for interest. The bibliography gives some indication of the amount of angling literature I researched and can be used as a guide for further reading on the subject. It is worth checking all editions of a particular book, as there are sometimes changes to the patterns contained from one edition to the next.

At the rear of the book I have added a table to assist the fly dresser in identifying any of the flies included in this volume by colours of their main parts (Body, Hackle, Throat etc.) I'm sure that you will find this of interest and assistance.

I have not given a section on how to dress the flies. I have left this up to yourselves to develop your individual style and to seek guidance from the numerous texts, both old and new, on the subject.

I have given this volume a different title from the de lux "Compendium" as I do not want to detract in any way from the uniqueness and collectability of that tome.

I would like to thank all those who provided me with information and encouragement. In particular I would thank those who gave me access to their fly collections and those who passed on information on some of the lesser known and obscure patterns.

I hope you gain as much pleasure and information from this book as I have in the preparation of it.

Barry Grewcock Brora 2014

# Index

Biographies	Pages 7 - 13
Classic Salmon Fly Patterns	Pages 14 – 342
Classic Sea Trout Patterns	Pages 343 – 388
Bibliography	Pages 389 – 394
Fly Identification Table	Pages 395 – 474
Addendum/Notes	Pages 475 - 478

## **Biographies**

Giving a brief resume of the life and achievements of some of the most prominent characters in the world of fly dressing and angling.



#### George Cole Bainbridge

George Cole Bainbridge produced "The Fly Fisher's Guide" in 1816 which is one of the earliest books on fly fishing.

It is one of the first books on fishing with colour illustrations. The book includes 5 salmon fly patterns, which are among the earliest known dressing of salmon flies, one of them being a "gaudy" fly.

He was a Liverpool banker, fishing on the Tweed, and a neighbour of Sir Walter Scott. Scott wasn't friendly with Bainbridge to begin with, referring to him in his diary as "a dog of a banker". Despite also writing that he would have had his neighbour "dirked to a certainty", Scott appears to have changed his attitude and the pair seem to have got on after all.

Bainbridge began the system of imitative fly dressing that would evolve in the nineteenth century. He described and illustrated in colour a month by month list of natural insects of interest to the angler and gave dressings for their imitations, and changed our approach to fly fishing.

#### William Blacker

The Blacker family came from Newry, County Down, Ireland. At the end of the eighteenth century they moved to Avoca, County Wicklow. William Blacker was born on 14th January 1814, at Cronebane, County Wicklow and arrived in London around 1820.

The first London directory notice of William Blacker is in 1842 as a "Dyer and Scourer" at 54 Dean Street, Soho.

Blacker's first publication, "W Blacker's Art of Angling, and Complete System of Fly Making, and Dyeing of Colours" in 1842, was designed as a trade advertisement or catalogue. It was printed by Anderson and Bryce in Edinburgh and

re-issued in 1855 with additional pages, twenty engraved plates of which 17 were coloured. Printed this time by Howlett and Son, Soho.He was under the patronage of his friend and fellow countryman, Edward Fitzgibbon "Ephemera".

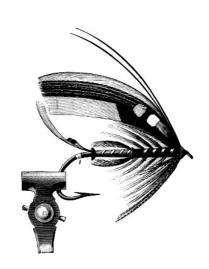
Blacker's flies were some of the most original patterns ever tied, and still present a challenge to the professional fly dresser. He excelled in the use of colour, increasing their attractiveness to both the angler and the fish. He pioneered detached and extended bodies and rear whip finish. This however led to a degree of confusion, as the instructions are sometimes difficult to understand. Blacker was largely responsible for the popularity of "gaudy" salmon flies. He sold his flies at a guinea each, and dealt in every other type of fishing tackle.

Blacker died of TB on Wednesday 19th November 1857 after seeing the final edition of his masterpiece through the press, and with his friend Fitzgibbon (Ephemera) at his side.

#### Miss Megan Boyd

Though she was never a fisherman herself, Megan Boyd, of Brora in Sutherland, Scotland was said by many to be the finest tier of fishing flies in the world. She began tying flies at the age of 12, being taught by a Sutherland keeper, Bob Trussler, and quickly made her reputation by tying classic and traditional flies such as the Jock Scott, Doctors, Durham Ranger and Wilkinson. She invented few new

# Classic Feather Wing Salmon Flies



## Classic Feather Wing Salmon Fly Patterns



Unless stated otherwise toppings are GoldenPheasant crest and tippets are Golden Pheasant tippets, heads are black varnished. F.G. = Fishing Gazette

Names given in parenthesis indicate originator, other names alongside fly name indicate source of pattern

ABINGER (Kelson) Kelson; Hardy; Hale

**Tag:** Flat silver and yellow floss (*Kelson gives* 

silver twist in place of flat silver)

Tail: Topping, Teal

**Body:** Equal parts yellow, light claret, blue, black

Seal's fur

**Hackle:** Black cock over blue and black **Rib:** Flat silver (*Kelson gives oval silver*)

Throat: Jay

**Wings:** Tippet and Gallina strands, Teal.

Bronze Mallard and topping over

**Horns:** Amherst Pheasant tail

ABOYNE PEACOCK See Peacock Fly

**ACE Perrault** 

Tail: Topping
Body: Blue floss
Rib: Flat gold
Throat: Partridge
Wings: Tippet

**ACHENTOUL (Grewcock) Grewcock** 

Named after a Helmsdale beat

**Tag:** Oval gold and red floss

**Tail:** Topping and Amherst Pheasant topping

Butt: Black Ostrich herl

**Body:** Rear third flat gold, rest red Seal's fur

Hackle: Red cock over Seal

**Rib:** Oval gold **Throat:** Blue Gallina

Wings: Tippet under married Peacock wing, red

and yellow Swan, repeated. Bronze Mallard and topping over

Sides: Jungle Cock
Cheeks: Indian Crow

**Horns:** Red and yellow Macaw

Head: Red

**ADJUTANT (Griffiths)** 

**Tag:** Fine oval silver and golden floss

Tail: Topping

Butt: Black Ostrich herl
Body: Black floss
Hackle: Black Cock hackle
Rib: Silver lace and flat silver
Throat: Orange Cock hackle

Wings: Tippet strands, married Peacock wing,

yellow, orange and red Goose. Bronze Mallard and topping over

**Sides:** Teal and Jungle Cock

Cheeks: Kingfisher

**ADLINGTON** (from antique fly)

**Tag:** Flat silver

**Tail:** Topping and Indian Crow

**Body:** One eighth yellow, one eighth red claret,

rest dark blue Seal''s fur

**Hackle**: Brown Cock hackle with black centre

**Rib:** Flat silver

**Throat:** Brown Cock with black centre

**Wings:** Cinnamon Turkey with long narrow Teal

at side

**ADMIRAL (Admiral Stewart) Maxwell** 

Tag: Gold

Tail: Strands of Pheasant tail
Body: Black floss or mohair
Hackle: Pale reddish orange cock

**Rib:** Oval silver **Throat:** Pale orange cock

Wings: Mallard under dun coloured Turkey

ADMIRAL FARQUHAR No tying

AGIVEY WYE BUG No1

**Tag:** Oval silver

Tail: Golden Pheasant red breast feather

Rear Body: Orange Seal's fur
Rib: Oval silver
Mid Hackle: Hot orange cock
Front Body: Black Seal's fur
Rib: Oval silver

Front Hackle: Red Game Cock Eyes: Jungle Cock

AGLAIA Fitzgibbon

Size: L7

Tag: Flat gold

**Tail:** Small topping and a few fibres of barred

Wood Duck

Butt: Black Ostrich herl

**Body:** Flat silver

Hackle: Black cock, thin and short

**Rib:** Gold twist **Throat:** Teal

Wings: Bustard and cream Turkey veiled with

barred Wood Duck. 2 toppings over

**Head:** Black Ostrich herl

**AGUANUS Barnard** 

Tag:Flat silver and yellow flossTail:Narrow mottled TurkeyButt:Black Ostrich herlBody:Burnt orange floss

**Rib:** Oval gold

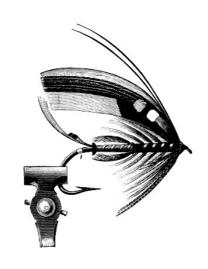
Wings: Small bunch of tippet with yellow hackle

feathers at sides and a collar of bright blue

cock then another bunch of tippets

Collar: Black cock

# Classic Feather Wing Sea Trout Flies\_



## Classic Feather Wing Sea Trout Flies

Unless stated otherwise toppings are GoldenPheasant crest and tippets are Golden Pheasant tippets, heads are black varnished. F.G. = Fishing Gazette

Names given in parenthesis indicate originator, other names alongside fly name indicate source of pattern

AKREFLUA (Sand) (Norway)

Tail: Red cock

**Body:** Stripped Peacock eye quill

Throat: Red cock

Wings: Plain brown Mallard

ALEXANDRA/LADY OF THE LAKE

Tail: Red Ibis or red Swan and Peacock sword

Body: Flat silver
Rib: Oval silver
Throat: Black hen
Wings: Peacock sword

**Sides:** Red Swan, and Jungle Cock optional

ALEXANDRA, VARIANT

Tag: Dark red floss

Tail: Red Ibis or Swan and Peacock sword

**Body:** Flat silver **Rib:** Oval silver

Throat: Deep wine, dark claret or black cock

Wings: Peacock sword Sides: Red Swan

ALEXANDRA, CANARY

Tail: Red Ibis and Peacock sword

Body: Flat silver
Rib: Oval silver
Throat: Yellow cock
Wings: Peacock sword

**Sides:** Red Ibis or red Swan, and Jungle Cock

optional

ALEXANDRA, DONEGAL

Tail: Red Ibis and Peacock sword

Body: Flat silver
Rib: Oval silver
Throat: Magenta cock
Wings: Peacock sword

**Sides:** Red Ibis or red Swan, and Jungle Cock

optional

ALEXANDRA, GOLD

Tail: Red Ibis and Peacock sword

Body: Flat gold
Rib: Oval gold
Throat: Bright yellow cock

Wings: Peacock sword

**Sides:** Red Ibis or red Swan, and Jungle Cock

optional

ALEXANDRA, JUNGLE

Tail: Red Ibis or red Swan and Peacock sword

Body: Flat silver
Rib: Oval silver
Throat: Black hen
Wings: Peacock sword
Sides: Jungle Cock

AMERICAN SEA TROUT FLY

**Body:** Round gold **Throat:** Ibis **Wings:** Ibis

**APPLE GREEN See Fisher No11** 

**AWE No1 Grimble** 

Size: L8 or L9

Tag: 2 turns silver twist

Tail: Tippet Black floss

**Rib:** Wide turns of very narrow silver

Throat: Black cock Wings: Dark Mallard

**AWE No2 Grimble** 

Size: L8 or L9

**Tag:** 2 turns silver twist

**Tail:** Tippet **Body:** Red floss

**Rib:** Wide turns of very narrow silver

Throat: Red cock
Wings: Dark Mallard

**AWE No3 Grimble** 

Size: L8 or L9

**Tag:** 2 turns silver twist

Tail: Tippet **Body:** Yellow floss

**Rib:** Wide turns of very narrow silver

Throat: Yellow cock Wings: Dark Mallard

BADGER

**Tag:** Silver thread

**Tail:** Small topping and tippet **Body:** Turkey red mohair

**Hackle:** White cock with black roots

Rib: 4 turns flat silver
Wings: Light mottled Turkey

Head: Red

BADGER F.G. 1 March, 1884

**Tag:** Flat silver

Tail: Red Golden Pheasant rump

**Body:** Claret mohair

**Hackle:** Badger cock over front two thirds

**Rib:** Silver twist and gold twist

Wings: Mottled, distinct black and white, Turkey

BAMIDUFF No1 See Hi-Regan No21 BAMIDUFF No2 See Hi-Regan No22 BAMIDUFF No3 See Hi-Regan No23 BELTRAGH No1 See Hi-Regan No1 BELTRAGH No2 See Hi-Regan No16 BELTRAGH No3 See Hi-Regan No17 BELTRAGH No4 See Hi-Regan No18

## **Bibliography**

Giving a listing of the main sources of information used in the compilation of this volume. This is not an exhaustive list of the reading material available to the serious researcher, rather those which I found to be the most informative



## Bibliography

Amongst the many sources of information on Atlantic Salmon flies and their dressing researched for this book, the following books were found to be the most useful

Adams, Joseph The Gentle Art of Angling 1909

Adamson, William Agar Salmon Fishing in Canada 1860

Ashbourne, D and WH Foster's Retail catalogue of Refined Angler's Requisites 1887

Akroyd, Charles A Veteran Sportsman's Diary 1926

Bainbridge, George C The Fly Fisher's Guide 1840

Barker, Thomas The Art of Angling 1653

Bates, Joseph D., Jr. Atlantic Salmon Flies and Fishing 1970

Bates, Joseph D., Jr. The Art of the Atlantic Salmon Fly 1987

Bates , Joseph D Jr and Fishing Atlantic Salmon – The Flies and the

Pamela Bates Richards Patterns 1996

Bickerdyke, John The Book of the All-round Angler 1888

Blacker, William Blacker's Art of Angling 1842

Blacker, William Blacker's Art of Fly Making 1855

Blacker, William Blacker's Catechism of Fly Making, Angling and Dying 1843

Blaine, D P An Encyclopedia of Rural Sports 1870

Blakey, Robert Hints on Angling 1846

Blakey, Robert Angling, or How to Angle and Where to Go 1854

Bowlker, Richard and Charles The Art of Angling 1806

Brown, John Jay The American Angler's Guide 1857

Buckland, John and Oglesby, Arthur A A Guide to Salmon Flies 1990

Burgess, Joseph Tom Angling Guide to Bottom Fishing, Trolling, Spinning and Fly

Fishing 1867

Champion Handbooks The Hunter and Angler 1882

Chatto, William Andrew The Angler's Souvenir 1835

Chaytor, Alfred.H Letters to a Salmon Fisher's Sons 1919

Chitty, Edward (Pseudonym Theophilus South) The Illustrated Fly-Fisher's Text Book 1845

Cholmondeley-Pennell, Harry Fishing for Salmon and Trout 1876

Cholmondeley – Pennell, Henry Fishing, Volume 1 1887


## Classic Fly Identification Table

This table is designed to assist you in identifying a fly based on its outstanding characteristics. BODY, HACKLE and THROAT etc.

The table has been arranged in such a way that all flies with the same BODY are grouped together. This grouping is then subdivided into those flies with the same HACKLE and then further subdivided into those flies with the same THROAT.

This will provide you with a limited number of possible matches for the fly you wish to identify. (Use of the remaining columns may assist you to refine your choice further)

You can then look up the specific flies in the book to obtain the full pattern to compare with the fly in question.



## Classic Fly Identifier

#### **ABBREVIATIONS**

In order to present the mass of information in as small a space as possible I have had to resort to the use of a number of abbreviations in the text.

Be = Blue

BeDun = Blue Dun

Bk = Black

Bn = Brown

BnDun = Brown Dun

BnOlive = Brownish olive

BOH = Black Ostrich herl

BWD = Barred Wood Duck

C = Claret

CYB = Coch-y- bonddu

G = Gold

G/S = Gold or Silver

Gn = Green

GOlive = Golden olive

GnOlive = Green olive

GP = Golden Pheasant

Gy = Grey

GyDun = Grey Dun

GyOlive = Grey olive

IC = Indian Crow

JC = Jungle Cock

Mag = Magenta

O = Orange

PH = Peacock herl

Purp = Purple

R = Red

RDun = Red Dun

RGP = Red Golden Pheasant breast

S = Silver

S/G = Silver or Gold

SDun = Silver Dun

ST = Sea Trout Fly

Tpg = Topping

Tpt = Tippet

W = White

WD = Unbarred Wood Duck

Y = Yellow

YGP = Yellow Golden Pheasant rump

YOlive = Yellow Olive

BODY	HACKLI	E THROAT	TAIL	TAG	RIB	BUTT	FLY NAME
Be	Be	Be	Tpg+IC	S+Y	S	R	Blue Doctor
Be	Be	Be	Tpg	S+Y	S	ВОН	Blue Rover
Be	Be	Be	Tpg	None	G	None	Bush No2
Be	Be	Be	Tpg+BWD	S+R	S	ВОН	Eve's Fancy
Be	Be	Be	Tpg	S+Be	S	Ве	Fail Me Never
Be	Be	Be	Tpg	None	S	None	Stoddart's Awe No2
Be	Be	Be	Tpg	None	S	None	Wade No2
Ве	Be	Be Gallina	Tpg+Be	S+Y	S	ВОН	Sapphire
Be	Be	Be+Grouse	Tpg	G+R	S	None	Doctor
Ве	Be	Be+Jay	R Tpt	G	G	None	Forester's No26 (ST)
Be	Be	Bk	Tpg	G	S	ВОН	Amethyst(Marston)
Ве	Be	C+Gallina	Tpg+Tpt	S+O	S	None	Claret & Blue
Be	Be	C+O+Bn	Y+Turkey	S+O	S	None	Policeman
Ве	Be	Gallina	Tpg+R	S+O	S	None	Blue & Grey Jay
Be	Be	Gallina	Tpg+Chatterer	S+O	S	R	Blue Doctor
Ве	Be	Gallina	Y	S+O	S	R	Crane Fly
Ве	Be	Gallina	Tpg	None	G	None	Grey Turkey
Be	Be	Gallina +Jay	Tpg+Mallard	None	G	None	Beauly No3
Be	Be	Gn	Tpg	S	S	ВОН	Wrack
Be	Be	Grouse	IC	G	S	R	Awe & Orchy No3
Be	Be	Grouse	Tpg	G	S	R	Blue Doctor
Be	Be	Grouse	Tpg	G	S	R	Doctor
Be	Be	Jay	Tpg	None	S	None	Blacker General No6
Be	Be	Jay	Tpg	S+O	S	None	Blacker Spring No1
Be	Be	Jay	Tpg+Tpt	S+Y	S	R	Blue Doctor
Be	Be	Jay	Tpg+Chatterer	S+Y	S	R	Blue Doctor
Be	Be	Jay	Tpg	None	S	ВОН	Butterfly(Blue)
Be	Be	Jay	Tpt+Mallard	S+O	S	None	Caragh No4
Be	Be	Jay	Tpg	None	S	None	Fitzgibbon No2 (ST)
Be	Be	Jay	GP tail + BWD +R+Be	S+Gy	S	None	Old Blue
Be	Be	Jay	Tpg+IC	G+Y	G	None	Shannon No3
Be	Be	Jay	Tpg	T	G	None	Tweed Gaudy No2
Be	Be	Jay+Be	Tpt	G	G	None	Forester's No26
Be	Be	None	Be	Be	S	None	Awe No2(Hofland)
Be	Be	None	Tpt+IC	S	S	None	Blue & Mixed (ST)
Be	Be	None	None	None	S	None	Brown's No5
Be	Be	None	Gy Mallard	None	S	None	Caragh No1 (ST)
Be	Be	None	0	G	G	None	Forester's No7
Be	Be	None	0	G	G	None	Forester's No7 (ST)
Be	Be	None	Tpt	ВОН	S	None	Forester's Sea Trout Fly No1
Be	Be	None	Tpg+Chatterer	S+Y	S	None	Green Peacock
Be	Be	None	None	None	S	None	Kerry Blackwater Summer 2
Be	Be	None	Bn Mallard	None	G	None	MacIntosh No4
Ве	Ве	None	Jay+Y	S+O	S	None	North West Irish No7 (ST)
Be	Be	None	None	None	None	None	Shannon Spring No4
Be	Be	Pintail	Tpg+JC	S+Y	S	Bk	Greenwell
Be	Be	R	GP tail	S	S	None	Olga
Be	Be	R+Teal or Gallina	None	None	None	None	Grey Turkey
Be	Be	Tpg	Tpg+Tpt+ Kingfisher	S+Be	S	None	Blue Parson
Be	Be	WD+Tpt	Tpt+Y+BWD	S+Y	S	ВОН	Conway No3
Be	Be	Widgeon	Tpg+JC	S+O	S	ВОН	Greenwell
Be	Be	Widgeon	Tpg+JC	S	S	ВОН	Greenwell

Be Be Woodcock Tpg S S BOH Blue Jock Scott

# Addendum/Notes